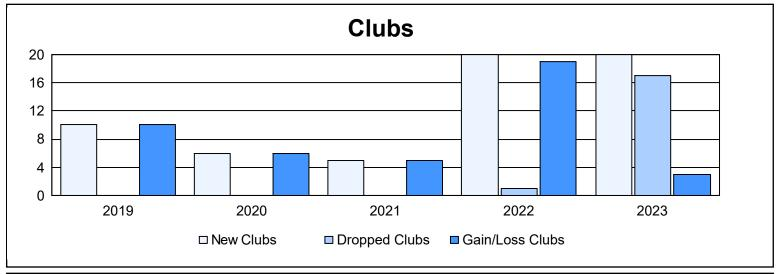
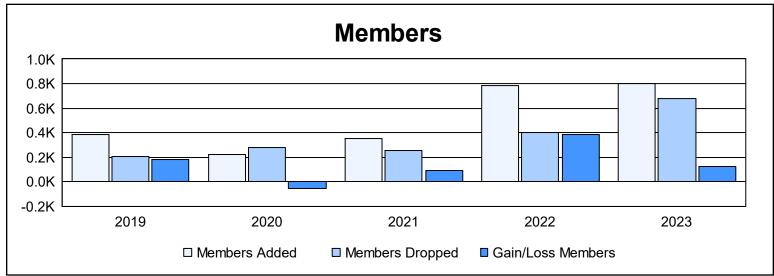
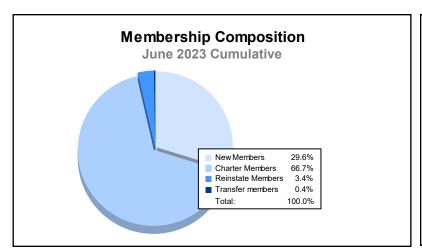
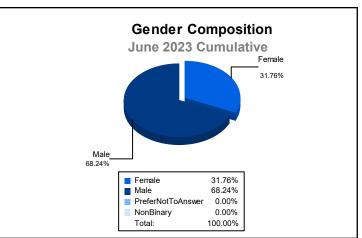
District 325 J As of June 2023 Cumulative

Year	New Clubs	Dropped Clubs	Gain/ Loss Clubs	New Members	Charter Members	Reinstate Members	Transfer Members	Total Member Added	Total Members Dropped	Gain/ Loss Members
2018-2019	10	0	10	131	245	8	1	385	206	179
2019-2020	6	0	6	87	131	2	0	220	275	-55
2020-2021	5	0	5	177	161	8	4	350	255	95
2021-2022	20	1	19	331	443	8	3	785	402	383
2022-2023	20	17	3	237	534	27	3	801	674	127
Average	12	4	9	193	303	11	2	508	362	146









MBR0065 Page 2 of 2 5/10/2024 0:29:47PM